

SCORE BY QUARTERS

| Team | 1st | 2nd | 3rd | 4th | Total |
|--------------|-----|-----|-----|-----|-------|
| Arkansas St. | 0 | 7 | 7 | 7 | 21 |
| Marshall | 14 | 14 | 7 | 0 | 35 |

SCORING SUMMARY

| Qtr | Time | Scoring Play | V-H |
|-----|-------|---|-------|
| 1st | 08:05 | MAR - #10 C.Montgomery 9 yd pass from #14 C.Fancher (#90 R.Verhoff kick), 4-70, 01:32 | 0-7 |
| 1st | 01:28 | MAR - #10 C.Montgomery 15 yd pass from #14 C.Fancher (#90 R.Verhoff kick), 10-74, 04:35 | 0-14 |
| 2nd | 11:31 | MAR - #14 C.Fancher 7 yd rush (#90 R.Verhoff kick), 4-99, 01:31 | 0-21 |
| 2nd | 06:15 | MAR - #5 C.McMillan 21 yd pass from #14 C.Fancher (#90 R.Verhoff kick), 6-33, 03:23 | 0-28 |
| 2nd | 01:19 | ASU - #2 J.Cross 3 yd rush (#33 D.Zvada kick), 5-62, 01:12 | 7-28 |
| 3rd | 06:58 | MAR - #14 C.Fancher 3 yd rush (#90 R.Verhoff kick), 2-67, 00:35 | 7-35 |
| 3rd | 02:50 | ASU - #9 C.Jackson 60 yd punt return (#33 D.Zvada kick), 01:18 | 14-35 |
| 4th | 02:54 | ASU - #9 C.Jackson 2 yd pass from #1 J. Raynor (#33 D.Zvada kick), 1-15, 00:07 | 21-35 |

TIME DETAILS

Kickoff time: 03:32 PM End of Game: 07:11 PM Total elapsed: 03:38

OFFICIALS

Referee: Jeremy Parker Umpire: Jason Simpson Linesman: Stuart Slaughter Line judge: Matthew Loughren Back judge: Charles Daugherty Field judge: Lewis Lawhorn Side judge: Keythric Merriweather Center judge: Michael Sweatman Replay Official: Terry Walters

WEATHER

Weather: Sunny





FULL GAME

ARKANSAS ST.

| RUSHING | | No. | Gain | Loss | Net | TD | Lg | J Avg |
|------------------|---------|-----|-------|------|------|----|----|-------|
| Ja'Quez Cross | | 11 | 28 | 1 | 27 | 1 | 6 | 2.5 |
| Cedric Hawkins | | 7 | 30 | 4 | 26 | 0 | 15 | 5 3.7 |
| TEAM | | 1 | 0 | 2 | -2 | 0 | 0 | -2.0 |
| Jaylen Raynor | | 10 | 28 | 37 | -9 | 0 | 10 | -0.9 |
| | Totals: | 29 | 86 | 44 | 42 | 1 | 15 | 5 1.4 |
| PASSING | | С | -A-I | Yds | TD | Lo | ng | Sack |
| Jaylen Raynor | | 19 | -38-1 | 263 | 1 | 4 | 0 | 3 |
| | Totals: | 19 | -38-1 | 263 | 1 | 4 | 0 | 3 |
| RECEIVING | | TA | R No. | Yard | s YA | AC | TD | Long |
| Corey Rucker | | 11 | 5 | 87 | 4 | 1 | 0 | 30 |
| Jeff Foreman | | 11 | 4 | 81 | 1 | 9 | 0 | 40 |
| Courtney Jackson | | 6 | 4 | 48 | 1 | 2 | 1 | 26 |
| Miller McCrumby | | 4 | 3 | 30 | 2 | 5 | 0 | 12 |
| Ja'Quez Cross | | 3 | 2 | 3 | | 7 | 0 | 3 |
| Kevin Diaz | | 2 | 1 | 14 | 1 | 5 | 0 | 14 |
| Reagan Ealy | | 1 | 0 | 0 | (|) | 0 | 0 |
| | Totals: | 38 | 19 | 263 | 8 | 2 | 1 | 40 |

| PUNTING | | | No. | Yds | Avg | Lo | ng | In20 | тв |
|------------------|-----|------|-----|--------|------|----|--------|------|----|
| William Przystup | | | 7 | 290 | 41.4 | 6 | 0 | 5 | 0 |
| | Tot | als: | 7 | 290 | 41.4 | 6 | 0 | 5 | 0 |
| RETURNS | Pun | t | H | Kickof | f | I | nterce | pt | |
| | No | Yds | Lg | No | Yds | Lg | No | Yds | Lg |
| Courtney Jackson | 3 | 73 | 60 | 0 | 0 | 0 | 0 | 0 | 0 |
| Ja'Quez Cross | 0 | 0 | 0 | 2 | 34 | 17 | 0 | 0 | 0 |
| Totals: | 3 | 73 | 60 | 2 | 34 | 17 | 0 | 0 | 0 |
| | - | - | - | | | | - | - | |
| FIELD GOALS | | Qtr | Ti | ime | Dis | st | Res | ult | |
| | | | | | | | | | |

| KICKOFFS | No. | Yard | s | Avg | тв | OB |
|------------------|------|------|----|------|----|-------|
| Dominic Zvada | 3 | 142 | | 47.3 | 0 | 0 |
| ALL-PURPOSE | Rush | Rcv | KR | PR | IR | Total |
| Courtney Jackson | 0 | 48 | 0 | 73 | 0 | 121 |
| Corey Rucker | 0 | 87 | 0 | 0 | 0 | 87 |
| Jeff Foreman | 0 | 81 | 0 | 0 | 0 | 81 |
| Ja'Quez Cross | 27 | 3 | 34 | 0 | 0 | 64 |

FUMBLES

Arkansas St. - Jaylen Raynor 1-1 Marshall - Stephen Dix, Jr. 1-1,Cam Fancher 1-1

MARSHALL

| RUSHING | | | No. | G | ain | Lo | ss | Net | TC |) Lę | 3 | Avg |
|--------------------|------|------|------|------------|-----|-------|-------|------------|----|-------|-----|------|
| Ethan Payne | | | 19 | 1 | 22 | g |) | 113 | 0 | 64 | 1 | 5.9 |
| Cam Fancher | | | 18 | 1 | 24 | 2 | 4 | 100 | 2 | 63 | 3 | 5.6 |
| Rasheen Ali | | | 14 | 6 | 61 | 5 | 5 | 56 | 0 | 2 | 7 | 4.0 |
| A.J. Turner | | | 2 | - | 10 | C | 0 1 | | 0 | 5 | | 5.0 |
| | Tota | ls: | 53 | 3 | 17 | 3 | 38 2 | | 2 | 64 | 1 | 5.3 |
| PASSING | | | . (|)-A- | -1 | Yd | s | TD | Lo | ong | S | ack |
| Cam Fancher | | | 16 | 6-22 | 2-0 | 21 | 4 | 3 | 2 | 25 | | 3 |
| | Tot | als: | 16 | 6-22 | 2-0 | 21 | 4 | 3 | 1 | 25 | | 3 |
| RECEIVING | | | TA | R | No. | Y | ard | s Y/ | AC | TD | L | ong |
| Charles Montgomery | | | 4 | | 4 | | 51 | 3 | 1 | 2 | | 18 |
| Caleb McMillan | | | 3 | ; | 2 | | 39 | | C | 1 | | 21 |
| Talik Keaton | | | 4 | | 2 | | 34 | | 3 | 0 | | 25 |
| Rasheen Ali | | | 2 | 2 | 2 | | 8 | | 5 | 0 | | 8 |
| Ethan Payne | | | 2 | 2 | 2 | | 5 | | 7 | 0 | | 4 |
| Sean Sallis | | | 1 | | 1 | | 25 | ; | 3 | 0 | | 25 |
| Jayden Harrison | | | 2 | 2 | 1 | | 23 | | 4 | 0 | | 23 |
| Mason Pierce | | | 2 | 2 | 1 | | 21 14 | | 4 | 0 | | 21 |
| Darryle Simmons | | | 2 | 2 | 1 | | 8 | | C | 0 | | 8 |
| | Tot | als: | 2 | 2 | 16 | 1 | 214 | 7 | 2 | 3 | | 25 |
| PUNTING | | | No |). | Yds | . A | vg | Lo | ng | In2 |) | ТВ |
| John McConnell | | | 6 | | 252 | 4 | 2.0 | 4 | - | 0 | | 2 |
| | Tot | als: | 6 | | 252 | 4 | 2.0 | 4 | 6 | 0 | | 2 |
| RETURNS | | Pu | nt | | | Kic | kof | f | | Inter | ce | pt |
| | No | Yd | ls L | .g | No | Y | ds | Lg | No | Yo | ls | Lg |
| Jayden Harrison | 0 | 0 | | 0 | 1 | 1 | 9 | 19 | 0 | C |) | 0 |
| Eric Meeks | 0 | 0 | | 0 | 1 | 1 | 7 | 17 | 0 | 0 |) | 0 |
| Ahmere Foster | 0 | 0 | | 0 | 0 | | 0 | 0 | 1 | (|) | 0 |
| Totals: | 0 | 0 | | 0 | 2 | 1 | 86 | 19 | 1 | 0 |) | 0 |
| FIELD GOALS | | | Q | tr | Ti | me | | Dist | 1 | Res | sul | t |
| Rece Verhoff | | | 2r | | |):19 | | 39 | I | BLOC | | |
| Rece Verhoff | | | 3 | | | 00:00 | | 36 | | MIS | | |
| KICKOFFS | | | N |) . | Ya | ards | 3 | Ανο | | ΤВ | | OB |
| Rece Verhoff | | | e | | | 368 | | 61.3 | | 3 | | 0 |
| ALL-PURPOSE | | | Ru | ısh | R | cv | KF | ₹ P | R | IR | | otal |
| Ethan Payne | | | | 13 | | 5 | 0 | (| | 0 | | 118 |
| Cam Fancher | | | | 00 | |) | 0 | (| | 0 | | 100 |
| Rasheen Ali | | | 5 | 6 | 8 | 3 | 0 | (|) | 0 | | 64 |
| Charles Montgomery | | | | 0 | 5 | | 0 | (| | 0 | | 51 |





| FULL GAME | ASU | MAR |
|--|------------|------------|
| FIRST DOWNS | 20 | 24 |
| Rushing | 2 | 11 |
| Passing | 12 | 9 |
| Penalty | 6 | 4 |
| NET YARDS RUSHING | 42 | 279 |
| Rushing Attempts | 29 | 53 |
| Average Per Rush | 1.4 | 5.3 |
| Rushing Touchdowns | 1 | 2 |
| Yards Gained Rushing | 86 | 317 |
| Yards Lost Rushing | 44 | 38 |
| NET YARDS PASSING | 263 | 214 |
| Completions-Attempts-Int | 19-38-1 | 16-22-0 |
| Average Per Attempt | 6.9 | 9.7 |
| Average Per Completion | 13.8 | 13.4 |
| Passing Touchdowns | 1 | 3 |
| TOTAL OFFENSE YARDS | 305 | 493 |
| Total offense plays | 67 | 75 |
| Average Gain Per Play | 4.6 | 6.6 |
| Fumbles: Number-Lost | 1-1 | 2-2 |
| Penalties: Number-Yards | 7-89 | 8-98 |
| PUNTS-YARDS | 7-290 | 6-252 |
| Average Yards Per Punt | 41.4 | 42.0 |
| Net Yards Per Punt | 41.4 | 23.2 |
| Inside 20 | 5 | 0 |
| 50+ Yards | 1 | 0 |
| Touchbacks | 0 | 2 |
| Fair catch | 3 | 0 |
| KICKOFF-YARDS | 3-142 | 6-368 |
| Average Yards Per Kickoff | 47.3 | 61.3 |
| Net Yards Per Kickoff | 30.3 | 40.2 |
| Touchbacks | 0 | 3 |
| Fair Catch Yards | 15 | 18 |
| Punt returns: Number-Yards-TD | 3-73-1 | 0-0-0 |
| Average Per Return | 24.3 | 0.0 |
| Kickoff returns: Number-Yds-TD | 2-34-0 | 2-36-0 |
| Average Per Return | 17.0 | 18.0 |
| Interceptions: Number-Yds-TD | 0-0-0 | 1-0-0 |
| Fumble Returns: Number-Yds-TD | 0-0-0 | 1-8-0 |
| Miscellaneous Yards | 0 | 0 |
| Possession Time | 23:04 | 36:56 |
| 1st Quarter | 04:46 | 10:14 |
| 2nd Quarter | 07:19 | 07:41 |
| 3rd Quarter | 06:46 | 08:14 |
| 4th Quarter | 04:13 | 10:47 |
| Third-Down Conversions | 3-14 | |
| Fourth-Down Conversions | | 8-18 |
| -ourth-Down Conversions Red-Zone Scores-Chances | 0-2 2-5 | 0-0 4-6 |
| | | |
| Touchdowns Field geele | 2-5 | 4-6 |
| Field goals | 0-5 | 0-6 |
| Sacks By: Number-Yards | 3-13 | 3-22 |
| | 3-3 | 5-5 |
| 2Pts Conversions | 0-0 | 0-0 |
| Field Goals | 0-0 | 0-2 |
| Points off Turnover | 7 | 7 |





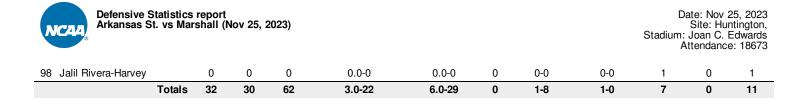
FULL GAME ARKANSAS ST.

| # | Name | | Solo | Ast | Total | Sacks-Yds | TFL-Yds | FF | FR-Yds | Int-Yds | BrUp | Blks | QBH |
|----|------------------|--------|------|-----|-------|-----------|---------|----|--------|---------|------|------|-----|
| 19 | James Reed III | | 3 | 5 | 8 | 0.0-0 | 0.0-0 | 0 | 0-0 | 0-0 | 0 | 0 | 0 |
| 33 | Cam Jeffery | | 1 | 7 | 8 | 0.0-0 | 1.0-9 | 0 | 0-0 | 0-0 | 0 | 0 | 1 |
| 36 | Charles Willekes | | 0 | 8 | 8 | 0.5-1 | 1.0-2 | 0 | 0-0 | 0-0 | 0 | 0 | 0 |
| 8 | Eddie Smith | | 3 | 4 | 7 | 0.0-0 | 0.0-0 | 0 | 0-0 | 0-0 | 0 | 0 | 0 |
| 23 | Dane Motley | | 2 | 4 | 6 | 0.0-0 | 0.0-0 | 0 | 0-0 | 0-0 | 0 | 0 | 1 |
| 9 | Trevian Thomas | | 1 | 5 | 6 | 0.0-0 | 0.5-2 | 0 | 0-0 | 0-0 | 0 | 0 | 0 |
| 55 | Micah Bland | | 0 | 6 | 6 | 0.0-0 | 0.5-0 | 0 | 0-0 | 0-0 | 0 | 0 | 0 |
| 21 | Melique Straker | | 3 | 2 | 5 | 0.0-0 | 1.0-4 | 0 | 0-0 | 0-0 | 0 | 0 | 0 |
| 1 | Samy Johnson | | 3 | 2 | 5 | 0.0-0 | 0.0-0 | 0 | 0-0 | 0-0 | 1 | 0 | 0 |
| 6 | Dontay Joyner | | 3 | 2 | 5 | 0.0-0 | 0.0-0 | 0 | 0-0 | 0-0 | 0 | 0 | 0 |
| 92 | Thurman Geathers | | 1 | 4 | 5 | 0.0-0 | 0.5-1 | 0 | 0-0 | 0-0 | 0 | 0 | 1 |
| 90 | Tim Hardiman | | 1 | 4 | 5 | 0.0-0 | 2.0-6 | 0 | 0-0 | 0-0 | 0 | 0 | 0 |
| 24 | Javante Mackey | | 2 | 2 | 4 | 0.0-0 | 0.0-0 | 0 | 0-0 | 0-0 | 0 | 0 | 0 |
| 45 | Nate Martey | | 1 | 3 | 4 | 1.0-2 | 1.0-2 | 0 | 0-0 | 0-0 | 0 | 0 | 0 |
| 32 | Ethan Hassler | | 0 | 4 | 4 | 0.5-2 | 0.5-2 | 0 | 0-0 | 0-0 | 0 | 0 | 0 |
| 17 | Blayne Toll | | 1 | 2 | 3 | 0.0-0 | 0.0-0 | 0 | 0-0 | 0-0 | 0 | 0 | 0 |
| 25 | Keyron Crawford | | 1 | 2 | 3 | 1.0-8 | 1.0-8 | 0 | 1-0 | 0-0 | 0 | 1 | 0 |
| 2 | Leon Jones | | 2 | 0 | 2 | 0.0-0 | 0.0-0 | 0 | 0-0 | 0-0 | 0 | 0 | 0 |
| 29 | Justin Parks | | 1 | 0 | 1 | 0.0-0 | 0.0-0 | 0 | 0-0 | 0-0 | 0 | 0 | 0 |
| 0 | Justin Hodges | | 1 | 0 | 1 | 0.0-0 | 0.0-0 | 0 | 0-0 | 0-0 | 0 | 0 | 0 |
| 34 | Timothy Gulley | | 1 | 0 | 1 | 0.0-0 | 0.0-0 | 0 | 0-0 | 0-0 | 0 | 0 | 0 |
| 13 | Miller McCrumby | | 1 | 0 | 1 | 0.0-0 | 0.0-0 | 1 | 0-0 | 0-0 | 0 | 0 | 0 |
| 81 | Takare Lipscomb | | 0 | 1 | 1 | 0.0-0 | 0.0-0 | 0 | 0-0 | 0-0 | 0 | 0 | 0 |
| 22 | Sam Graham | | 0 | 1 | 1 | 0.0-0 | 0.0-0 | 0 | 0-0 | 0-0 | 0 | 0 | 0 |
| 1 | Jaylen Raynor | | 0 | 0 | 0 | 0.0-0 | 0.0-0 | 0 | 1-0 | 0-0 | 0 | 0 | 0 |
| | | Totals | 32 | 68 | 100 | 3.0-13 | 9.0-36 | 1 | 2-0 | 0-0 | 1 | 1 | 3 |

MARSHALL

| # | Name | Solo | Ast | Total | Sacks-Yds | TFL-Yds | FF | FR-Yds | Int-Yds | BrUp | Blks | QBH |
|----|--------------------|------|-----|-------|-----------|---------|----|--------|---------|------|------|-----|
| 19 | D'Yoni Hill | 5 | 3 | 8 | 0.0-0 | 0.0-0 | 0 | 0-0 | 0-0 | 1 | 0 | 0 |
| 41 | Ahmere Foster | 4 | 3 | 7 | 0.0-0 | 0.0-0 | 0 | 0-0 | 1-0 | 0 | 0 | 0 |
| 24 | Eli Neal | 2 | 5 | 7 | 0.0-0 | 0.5-1 | 0 | 0-0 | 0-0 | 0 | 0 | 0 |
| 18 | AG McGhee | 4 | 2 | 6 | 0.0-0 | 0.0-0 | 0 | 0-0 | 0-0 | 0 | 0 | 0 |
| 14 | Stephen Dix, Jr. | 0 | 5 | 5 | 0.0-0 | 0.5-1 | 0 | 1-8 | 0-0 | 1 | 0 | 2 |
| 15 | Mike Green | 3 | 1 | 4 | 1.0-6 | 2.0-7 | 0 | 0-0 | 0-0 | 0 | 0 | 1 |
| 55 | Owen Porter | 1 | 3 | 4 | 0.0-0 | 0.0-0 | 0 | 0-0 | 0-0 | 0 | 0 | 2 |
| 6 | Micah Abraham | 3 | 0 | 3 | 0.0-0 | 0.0-0 | 0 | 0-0 | 0-0 | 3 | 0 | 0 |
| 10 | Jacobie Henderson | 2 | 0 | 2 | 0.0-0 | 0.0-0 | 0 | 0-0 | 0-0 | 0 | 0 | 0 |
| 99 | Isaiah Gibson | 1 | 1 | 2 | 0.0-0 | 1.0-4 | 0 | 0-0 | 0-0 | 0 | 0 | 1 |
| 0 | Sam Burton | 1 | 1 | 2 | 1.0-7 | 1.0-7 | 0 | 0-0 | 0-0 | 0 | 0 | 0 |
| 16 | Ishmael Roy | 1 | 0 | 1 | 0.0-0 | 0.0-0 | 0 | 0-0 | 0-0 | 0 | 0 | 0 |
| 82 | Sean Sallis | 1 | 0 | 1 | 0.0-0 | 0.0-0 | 0 | 0-0 | 0-0 | 0 | 0 | 0 |
| 9 | Landyn Watson | 1 | 0 | 1 | 0.0-0 | 0.0-0 | 0 | 0-0 | 0-0 | 0 | 0 | 0 |
| 2 | Elijah Alston | 1 | 0 | 1 | 0.0-0 | 0.0-0 | 0 | 0-0 | 0-0 | 0 | 0 | 1 |
| 10 | Charles Montgomery | 1 | 0 | 1 | 0.0-0 | 0.0-0 | 0 | 0-0 | 0-0 | 0 | 0 | 0 |
| 43 | Harshan Sachdeva | 1 | 0 | 1 | 1.0-9 | 1.0-9 | 0 | 0-0 | 0-0 | 0 | 0 | 1 |
| 1 | Talik Keaton | 0 | 1 | 1 | 0.0-0 | 0.0-0 | 0 | 0-0 | 0-0 | 0 | 0 | 0 |
| 44 | KeSean Brown | 0 | 1 | 1 | 0.0-0 | 0.0-0 | 0 | 0-0 | 0-0 | 0 | 0 | 0 |
| 54 | Kylen McCracken | 0 | 1 | 1 | 0.0-0 | 0.0-0 | 0 | 0-0 | 0-0 | 0 | 0 | 1 |
| 47 | Matthew Bosset | 0 | 1 | 1 | 0.0-0 | 0.0-0 | 0 | 0-0 | 0-0 | 0 | 0 | 0 |
| 22 | Kerion Martin | 0 | 1 | 1 | 0.0-0 | 0.0-0 | 0 | 0-0 | 0-0 | 0 | 0 | 0 |
| 30 | Jaden Yates | 0 | 1 | 1 | 0.0-0 | 0.0-0 | 0 | 0-0 | 0-0 | 0 | 0 | 1 |
| 1 | Josh Moten | 0 | 0 | 0 | 0.0-0 | 0.0-0 | 0 | 0-0 | 0-0 | 1 | 0 | 0 |









ARKANSAS ST.

| Pos | ## | OFFENSE | Pos | ## | OFFENSE |
|--|--|---|---------------------------------------|---|--|
| QB | 1 | Raynor, Jaylen | WR | 1 | Keaton, Talik |
| TE | 13 | McCrumby, Miller | QB | 14 | Fancher, Cam |
| RB | 2 | Cross, Ja'Quez | RB | 22 | Ali, Rasheen |
| WR | 28 | Ealy, Reagan | WR | 5 | McMillan, Caleb |
| OL | 51 | Cunningham, Jalen | OL | 51 | Willis, Lloyd |
| OL | 65 | Smith, Noah | OL | 52 | Driskell, Ethan |
| WR | 7 | Rucker, Corey | WR | 6 | Simmons, Darryle |
| OL | 71 | Butler, Mekhi | OL | 65 | Osburn, Logan |
| OL | 74 | Zollicoffer, Elijah | OL | 68 | Tucker, Dalton |
| OL | 77 | Thomas, Makilan | OL | 70 | Slappy, Jalen |
| WR | 9 | Jackson, Courtney | TE | 86 | Mottillo, Chris |
| | | | | | |
| | | | | | |
| Pos | ## | DEFENSE | Pos | ## | DEFENSE |
| Pos CB | ## 1 | DEFENSE Johnson, Samy | Pos DB | ## 1 | DEFENSE Moten, Josh |
| | | | | | |
| СВ | 1 | Johnson, Samy | DB | 1 | Moten, Josh |
| CB CB | 1 19 | Johnson, Samy Reed III, James | DB LB | 1 14 | Moten, Josh Dix, Jr., Stephen |
| CB CB CB | 1 19 2 | Johnson, Samy Reed III, James Jones, Leon | DB LB S | 1 14 18 | Moten, Josh Dix, Jr., Stephen McGhee, AG |
| CB CB CB LB | 1 19 2 21 | Johnson, Samy Reed III, James Jones, Leon Straker, Melique | DB LB S DB | 1 14 18 19 | Moten, Josh Dix, Jr., Stephen McGhee, AG Hill, D'Yoni |
| CB CB LB LB | 1 19 2 21 24 | Johnson, Samy Reed III, James Jones, Leon Straker, Melique Mackey, Javante | DB LB S DB DL | 1 14 18 19 2 | Moten, Josh Dix, Jr., Stephen McGhee, AG Hill, D'Yoni Alston, Elijah |
| CB CB LB LB DE | 1 19 2 21 24 25 | Johnson, Samy Reed III, James Jones, Leon Straker, Melique Mackey, Javante Crawford, Keyron | DB LB S DB DL LB | 1 14 18 19 2 24 | Moten, Josh Dix, Jr., Stephen McGhee, AG Hill, D'Yoni Alston, Elijah Neal, Eli |
| CB CB LB LB DE LB | 1 19 2 21 24 25 36 | Johnson, Samy Reed III, James Jones, Leon Straker, Melique Mackey, Javante Crawford, Keyron Willekes, Charles | DB LB S DB DL LB CB | 1 14 18 19 2 24 41 | Moten, Josh Dix, Jr., Stephen McGhee, AG Hill, D'Yoni Alston, Elijah Neal, Eli Foster, Ahmere |
| CB CB LB LB DE LB DL | 1 19 2 21 24 25 36 45 | Johnson, Samy Reed III, James Jones, Leon Straker, Melique Mackey, Javante Crawford, Keyron Willekes, Charles Martey, Nate | DB LB S DB LL CB DL | 1 14 18 19 2 24 41 5 | Moten, Josh Dix, Jr., Stephen McGhee, AG Hill, D'Yoni Alston, Elijah Neal, Eli Foster, Ahmere Leggs, TyQaze |

MARSHALL

Arkansas St.

0-Hodges, Justin, 10-Bryant, Tennel, 12-Etienne, Websley, 13-Potter, Gavin, 14-Foreman, Jeff, 15-Greil, Brandon, 17-Toll, Blayne, 18-Flowers, Dennard, 18-Diaz, Kevin, 20-Sharpe II, Mike, 22-Hawkins, Cedric, 22-Graham, Sam, 23-Motley, Dane, 27-Williams, Jamil, 29-Parks, Justin, 30-Agapos, Andrew, 32-Hassler, Ethan, 33-Zvada, Dominic, 33-Jeffery, Cam, 34-Gulley, Timothy, 37-Beale, AJ, 38-Bullard, Jack, 50-Woods, Austin, 55-Bland, Micah, 58-Ambrose, Cameron, 6-Joyner, Dontay, 68-Smith, Tristian, 78-Hall, Hamilton, 81-Lipscomb, Takare, 84-Linder, Reed, 85-Burns Jr., DeAndra, 87-Little, Tyler, 9-Thomas, Trevian, 92-Przystup, William

Marshall

0-Burton, Sam, 10-Montgomery, Charles, 10-Henderson, Jacobie, 15-Green, Mike, 16-Russell, Elijah, 16-Roy, Ishmael, 17-Hart, Leon, 2-Harrison, Jayden, 20-Bell, Myles, 21-Hopkins, Jabarrek, 22-Martin, Kerion, 23-Wint, Jahsen, 24-Young, Randy, 25-Turner, A.J., 26-Clark-Glover, Caleb, 28-Valdez-Alaniz, Joshua, 28-Payne, Ethan, 3-Pierce, Mason, 3-Ibraheem, Ishmael, 30-Yates, Jaden, 4-Harris, DeMarcus, 4-Green-McKnight, Jadarius, 43-Sachdeva, Harshan, 44-Brown, KeSean, 45-McConnell, John, 47-Bosset, Matthew, 53-Fraley, Trent, 54-McCracken, Kylen, 57-Meeks, Eric, 7-Thomas Jr., Chris, 74-Bradberry, Chris, 76-Montgomery, Tarig, 80-Soto, Luke, 82-Sallis, Sean, 88-Smith, Rahmod, 88-McElroy, Brandon, 9-Watson, Landyn, 9-Robinson, Bryan, 90-Verhoff, Rece, 93-Ishmael, Jabari, 98-Rivera-Harvey, Jalil





ARKANSAS ST.

| | | | Driv | e Started | | | Drive En | ded | Consi | umed |
|------------|-------------|-------|-------|-----------|-----------|-------|----------|--------------|----------|-------|
| Team | Qtr | Spot | Time | Ob | tained | Spot | Time | How lost | PI - Yds | TOP |
| ASU | 1st | ASU20 | 10:53 | | Punt | ASU25 | 09:37 | Punt | 3 - 5 | 01:16 |
| ASU | | ASU10 | 08:01 | K | ickoff | MAR41 | 06:03 | Punt | 6 - 49 | 01:58 |
| ASU | | ASU30 | 01:23 | K | ickoff | MAR12 | 13:02 | Interception | 7 - 58 | 03:21 |
| ASU | 2nd | ASU25 | 11:31 | K | ickoff | ASU33 | 09:38 | Downs | 4 - 8 | 01:53 |
| ASU | | ASU25 | 06:15 | K | ickoff | MAR46 | 04:18 | Punt | 6 - 29 | 01:57 |
| ASU | | ASU38 | 02:31 | | Punt | MAR00 | 01:19 | *TOUCHDOWN | 5 - 62 | 01:12 |
| ASU | | ASU22 | 00:19 | FieldG | oalMissed | ASU20 | 00:00 | End of half | 12 | 00:19 |
| ASU | 3rd | ASU25 | 15:00 | K | ickoff | ASU28 | 14:10 | Punt | 3 - 3 | 00:50 |
| ASU | | ASU20 | 10:00 | FieldG | oalMissed | ASU21 | 07:33 | Punt | 3 - 1 | 02:27 |
| ASU | | ASU25 | 06:58 | K | ickoff | MAR45 | 04:08 | Punt | 7 - 30 | 02:50 |
| ASU | | ASU33 | 00:39 | | Punt | MAR46 | 14:45 | Punt | 4 - 21 | 00:54 |
| ASU | 4th | ASU29 | 06:07 | | Punt | MAR21 | 04:54 | Fumble | 4 - 50 | 01:13 |
| ASU | | MAR29 | 04:54 | F | umble | MAR11 | 03:20 | Downs | 7 - 18 | 01:34 |
| ASU | | MAR15 | 03:01 | F | umble | MAR00 | 02:54 | *TOUCHDOWN | 1 - 15 | 00:07 |
| ASU | | ASU20 | 01:04 | | Punt | MAR49 | 00:00 | End of half | 6 - 31 | 01:04 |
| Arkansas | St. | | | Q1 | Q2 | Q3 | Q4 | H1 | H2 | Total |
| Time of po | ossession | | | 04:46 | 07:19 | 06:46 | 04:13 | 12:05 | 10:59 | 23:04 |
| 3rd down o | conversion | S | | 0-3 | 1-3 | 0-4 | 2-4 | 1-6 | 2-8 | 3-14 |
| Average fi | eld positio | n | | ASU20 | ASU28 | ASU26 | MAR49 | ASU24 | ASU39 | ASU32 |
| 4th down o | conversion | S | | 0-0 | 0-1 | 0-0 | 0-1 | 0-1 | 0-1 | 0-2 |

MARSHALL

| | | Drive Started | | | | Drive E | Inded | Consumed | | |
|------|-----|---------------|-------|--------------|-------|---------|-------------------|----------|-------|--|
| Team | Qtr | Spot | Time | Obtained | Spot | Time | How lost | PI - Yds | TOP | |
| MAR | 1st | MAR37 | 14:52 | Kickoff | ASU40 | 10:53 | Punt | 8 - 23 | 03:59 | |
| MAR | | MAR30 | 09:37 | Punt | ASU00 | 08:05 | *TOUCHDOWN | 4 - 70 | 01:32 | |
| MAR | | MAR26 | 06:03 | Punt | ASU00 | 01:28 | *TOUCHDOWN | 10 - 74 | 04:35 | |
| MAR | 2nd | MAR01 | 13:02 | Interception | ASU00 | 11:31 | *TOUCHDOWN | 4 - 99 | 01:31 | |
| MAR | | ASU33 | 09:38 | Downs | ASU00 | 06:15 | *TOUCHDOWN | 6 - 33 | 03:23 | |
| MAR | | MAR09 | 04:18 | Punt | MAR28 | 02:31 | Punt | 4 - 19 | 01:47 | |
| MAR | | MAR42 | 01:14 | Kickoff | ASU22 | 00:19 | Missed FG | 6 - 36 | 00:55 | |
| MAR | 3rd | MAR29 | 14:10 | Punt | ASU18 | 10:00 | Missed FG | 9 - 53 | 04:10 | |
| MAR | | MAR33 | 07:33 | Punt | ASU00 | 06:58 | *TOUCHDOWN | 2 - 67 | 00:35 | |
| MAR | | MAR16 | 04:08 | Punt | MAR14 | 02:50 | Punt | 32 | 01:18 | |
| MAR | | MAR25 | 02:50 | Kickoff | MAR29 | 00:39 | Punt | 3 - 4 | 02:11 | |
| MAR | 4th | MAR01 | 14:45 | Punt | MAR33 | 06:07 | Punt | 12 - 32 | 08:38 | |
| MAR | | MAR11 | 03:20 | Downs | MAR15 | 03:01 | Fumble | 3 - 4 | 00:19 | |
| MAR | | ASU49 | 02:53 | Kickoff | ASU43 | 01:04 | Punt | 3 - 6 | 01:49 | |

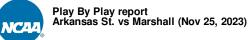
| Marshall | Q1 | Q2 | Q3 | Q4 | H1 | H2 | Total |
|------------------------|-------|-------|-------|-------|-------|-------|-------|
| Time of possession | 10:14 | 07:41 | 08:14 | 10:47 | 17:55 | 19:01 | 36:56 |
| 3rd down conversions | 3-4 | 2-4 | 1-4 | 2-6 | 5-8 | 3-10 | 8-18 |
| Average field position | MAR31 | MAR30 | MAR26 | MAR21 | MAR30 | MAR24 | MAR27 |
| 4th down conversions | 0-0 | 0-0 | 0-0 | 0-0 | 0-0 | 0-0 | 0-0 |





| | | | Drive | Started | | Drive I | Ended | Consumed | | |
|------|-----|-------|-------|-----------------|-------|---------|-------------------|----------|-------|--|
| Team | Qtr | Spot | Time | Obtained | Spot | Time | How lost | PI - Yds | TOP | |
| MAR | 1st | MAR37 | 14:52 | Kickoff | ASU40 | 10:53 | Punt | 8 - 23 | 03:59 | |
| ASU | | ASU20 | 10:53 | Punt | ASU25 | 09:37 | Punt | 3 - 5 | 01:16 | |
| MAR | | MAR30 | 09:37 | Punt | ASU00 | 08:05 | *TOUCHDOWN | 4 - 70 | 01:32 | |
| ASU | | ASU10 | 08:01 | Kickoff | MAR41 | 06:03 | Punt | 6 - 49 | 01:58 | |
| MAR | | MAR26 | 06:03 | Punt | ASU00 | 01:28 | *TOUCHDOWN | 10 - 74 | 04:35 | |
| ASU | | ASU30 | 01:23 | Kickoff | MAR12 | 13:02 | Interception | 7 - 58 | 03:21 | |
| MAR | 2nd | MAR01 | 13:02 | Interception | ASU00 | 11:31 | *TOUCHDOWN | 4 - 99 | 01:31 | |
| ASU | | ASU25 | 11:31 | Kickoff | ASU33 | 09:38 | Downs | 4 - 8 | 01:53 | |
| MAR | | ASU33 | 09:38 | Downs | ASU00 | 06:15 | *TOUCHDOWN | 6 - 33 | 03:23 | |
| ASU | | ASU25 | 06:15 | Kickoff | MAR46 | 04:18 | Punt | 6 - 29 | 01:57 | |
| MAR | | MAR09 | 04:18 | Punt | MAR28 | 02:31 | Punt | 4 - 19 | 01:47 | |
| ASU | | ASU38 | 02:31 | Punt | MAR00 | 01:19 | *TOUCHDOWN | 5 - 62 | 01:12 | |
| MAR | | MAR42 | 01:14 | Kickoff | ASU22 | 00:19 | Missed FG | 6 - 36 | 00:55 | |
| ASU | | ASU22 | 00:19 | FieldGoalMissed | ASU20 | 00:00 | End of half | 12 | 00:19 | |
| ASU | 3rd | ASU25 | 15:00 | Kickoff | ASU28 | 14:10 | Punt | 3 - 3 | 00:50 | |
| MAR | | MAR29 | 14:10 | Punt | ASU18 | 10:00 | Missed FG | 9 - 53 | 04:10 | |
| ASU | | ASU20 | 10:00 | FieldGoalMissed | ASU21 | 07:33 | Punt | 3 - 1 | 02:27 | |
| MAR | | MAR33 | 07:33 | Punt | ASU00 | 06:58 | *TOUCHDOWN | 2 - 67 | 00:35 | |
| ASU | | ASU25 | 06:58 | Kickoff | MAR45 | 04:08 | Punt | 7 - 30 | 02:50 | |
| MAR | | MAR16 | 04:08 | Punt | MAR14 | 02:50 | Punt | 32 | 01:18 | |
| MAR | | MAR25 | 02:50 | Kickoff | MAR29 | 00:39 | Punt | 3 - 4 | 02:11 | |
| ASU | | ASU33 | 00:39 | Punt | MAR46 | 14:45 | Punt | 4 - 21 | 00:54 | |
| MAR | 4th | MAR01 | 14:45 | Punt | MAR33 | 06:07 | Punt | 12 - 32 | 08:38 | |
| ASU | | ASU29 | 06:07 | Punt | MAR21 | 04:54 | Fumble | 4 - 50 | 01:13 | |
| ASU | | MAR29 | 04:54 | Fumble | MAR11 | 03:20 | Downs | 7 - 18 | 01:34 | |
| MAR | | MAR11 | 03:20 | Downs | MAR15 | 03:01 | Fumble | 3 - 4 | 00:19 | |
| ASU | | MAR15 | 03:01 | Fumble | MAR00 | 02:54 | *TOUCHDOWN | 1 - 15 | 00:07 | |
| MAR | | ASU49 | 02:53 | Kickoff | ASU43 | 01:04 | Punt | 3 - 6 | 01:49 | |
| ASU | | ASU20 | 01:04 | Punt | MAR49 | 00:00 | End of half | 6 - 31 | 01:04 | |





1st Quarter

| 1st Quarter | |
|--|-------------|
| Arkansas St. wins toss and defers; MAR will receive; ASU will defend South end-zone. | |
| #33 D.Zvada kickoff 47 yards to the MAR18 #2 J.Harrison return 19 yards to the MAR37 (#33 C.Jeffery; #81 T.Lipsco Marshall drive starts at 14:52 | omb). |
| 1-10 MAR37 No Huddle-Shotgun #14 C.Fancher pass complete short middle to #22 R.Ali for 8 yards to the MAR45 (#24 J.Mackey | ′) . |
| 2-2 MAR45 No Huddle-Shotgun #22 R.Ali rush middle for 4 yards gain to the MAR49 (#36 C.Willekes; #32 E.Hassler), 1ST DOWI 1-10 MAR49 No Huddle-Shotgun #14 C.Fancher pass complete short left to #22 R.Ali for 0 yards to the MAR49 (#24 J.Mackey). | N. R1 |
| 2-10 MAR49 No Huddle-Shotgun #14 C.Fancher pass incomplete short right to #1 T.Keaton QB hurried by #92 T.Geathers. | |
| 3-10 MAR49 No Huddle-Shotgun #14 C.Fancher rush right for 13 yards gain to the ASU38 (#19 J.Reed III), out of bounds, 1ST DC | OWN. R2 |
| 1-10 ASU38 No Huddle-Shotgun #14 C.Fancher pass incomplete short left to #2 J.Harrison. 2-10 ASU38 No Huddle-Shotgun #22 R.Ali rush middle for 4 yards loss to the ASU42 (#21 M.Straker). | |
| 3-14 ASU42 No Huddle-Shotgun #14 C.Fancher rush left for 2 yards gain to the ASU40 (#23 D.Motley). | |
| 4-12 ASU40 #45 J.McConnell punt 40 yards to the ASU00, Touchback. | |
| 8 plays, 23 yards, 03:59 Arkansas St. drive starts at 10:53 | |
| 1-10 ASU20 No Huddle-Shotgun #2 J.Cross rush middle for 3 yards gain to the ASU23 (#24 E.Neal; #55 O.Porter). | |
| 2-7 ASU23 No Huddle-Shotgun #2 J.Cross rush middle for 2 yards gain to the ASU25 (#1 T.Keaton; #14 S.Dix, Jr.). 3-5 ASU25 No Huddle-Shotgun #1 J. Raynor pass incomplete short middle to #7 C.Rucker broken up by #1 J.Moten. | |
| 4-5 ASU25 #92 W.Przystup punt 60 yards to the MAR15, out of bounds at MAR15 PENALTY ASU UNR: Unnecessary Roughnes | s (#15 X1 |
| B.Greil) 15 yards from MAR15 to MAR30, 1ST DOWN. | |
| <i>3 plays, 5 yards, 01:16</i> Marshall drive starts at 09:37 | |
| 1-10 MAR30 No Huddle-Shotgun #22 R.Ali rush left for 27 yards gain to the ASU43 (#1 S.Johnson), out of bounds, 1ST DOWN. | R3 |
| 1-10 ASU43 No Huddle-Shotgun #14 C.Fancher pass complete short left to #10 C.Montgomery for 9 yards to the ASU34 (#8 E.Sr S.Johnson). | nith; #1 |
| 2-1 ASU34 No Huddle-Shotgun #14 C.Fancher pass complete deep left to #82 S.Sallis for 25 yards to the ASU09 (#8 E.Smith), 1 | ST P4 |
| DOWN. (08:12) Timeout. | |
| 1-G ASU09 No Huddle-Shotgun #14 C.Fancher pass complete short right to #10 C.Montgomery for 9 yards to the ASU00 | |
| TOUCHDOWN, clock 08:05. The previous play is under review. The ruling on the field stands. | |
| ASU03 #90 R.Verhoff kick attempt good (H: #45 J.McConnell, LS: #47 M.Bosset). Arkansas St. 0, Marshall 7. | |
| 4 plays, 70 yards, 01:32 | |
| #90 R.Verhoff kickoff 63 yards to the ASU02 #2 J.Cross return 17 yards to the ASU19 (#16 I.Roy) PENALTY ASU Ho | ding 9 |
| yards from ASU19 to ASU10. Arkansas St. drive starts at 08:01 | |
| 1-10 ASU10 No Huddle-Shotgun #1 J. Raynor pass complete deep left to #7 C.Rucker for 30 yards to the ASU40 (#6 M.Abraham) |), 1ST P2 |
| DOWN. 1-10 ASU40 No Huddle-Shotgun #22 C.Hawkins rush middle for 3 yards gain to the ASU43 (#44 K.Brown; #15 M.Green). | |
| 2-7 ASU43 No Huddle-Shotgun #22 C.Hawkins rush middle for 15 yards gain to the MAR42 (#24 E.Neal; #41 A.Foster), 1ST DO | WN. R3 |
| 1-10 MAR42 No Huddle-Shotgun #22 C.Hawkins rush left for 1 yard gain to the MAR41 (#14 S.Dix, Jr.; #54 K.McCracken). | |
| 2-9 MAR41 No Huddle-Shotgun #1 J. Raynor pass incomplete deep right to #7 C.Rucker. 3-9 MAR41 No Huddle-Shotgun #1 J. Raynor pass incomplete short right to #14 J.Foreman. | |
| 4-9 MAR41 #92 W.Przystup punt 30 yards to the MAR11 fair catch by #1 T.Keaton at MAR11 PENALTY ASU Kick Catch Interference | ence |
| (#21 M.Straker) 15 yards from MAR11 to MAR26. 6 plays, 49 yards, 01:58 | |
| Marshall drive starts at 06:03 | |
| (06:03) Timeout. | |
| 1-10 MAR26 No Huddle-Shotgun #14 C.Fancher rush right for 10 yards gain to the MAR36 (#6 D.Joyner), out of bounds, 1ST DO 1-10 MAR36 No Huddle-Shotgun #14 C.Fancher rush middle for 3 yards gain to the MAR39 (#6 D.Joyner). | WN. R5 |
| 2-7 MAR39 No Huddle-Shotgun #22 R.Ali rush middle for 6 yards gain to the MAR45 (#19 J.Reed III). | |
| 3-1 MAR45 No Huddle-Shotgun #22 R.Ali rush middle for 2 yards gain to the MAR47 (#45 N.Martey; #55 M.Bland), 1ST DOWN. 1-10 MAR47 No Huddle-Shotgun #22 R.Ali rush middle for 2 yards gain to the MAR49 (#55 M.Bland; #19 J.Reed III). | R6 |
| 2-8 MAR49 No Huddle-Shotgun #22 R.Ali rush middle for 0 yards to the MAR49 (#32 E.Hassler; #21 M.Straker). | |
| 3-8 MAR49 No Huddle-Shotoun #14 C.Fancher pass complete short right to #1 T.Keaton for 9 yards to the ASU42 (#6 D.Joyner; | #36 P7 |
| C.Willekes), 1ST DOWN. 1-10 ASU42 No Huddle-Shotgun #28 E.Payne rush middle for 4 yards gain to the ASU38 (#55 M.Bland; #92 T.Geathers). | |
| 2-6 ASU38 No Huddle-Shotgun #14 C.Fancher pass complete short middle to #2 J.Harrison for 23 yards to the ASU15 (#21 M.S | traker; P8 |
| #19 J.Reed III), 1ST DOWN. | P9 |
| 1-10 ASU15 No Huddle-Shotgun #14 C.Fancher pass complete short middle to #10 C.Montgomery for 15 yards to the ASU00 TOUCHDOWN, clock 01:28, 1ST DOWN. | F9 |
| ASU03 #90 R.Verhoff kick attempt good (H: #45 J.McConnell, LS: #47 M.Bosset). | i |
| Arkansas St. 0, Marshall 14. 10 plays, 74 yards, 04:35 | |
| #90 R.Verhoff kickoff 52 yards to the ASU13 #2 J.Cross return 17 yards to the ASU30 (#82 S.Sallis). | |
| Arkansas St. drive starts at 01:23 | |
| 1-10 ASU30 No Huddle-Shotgun #1 J. Raynor rush right for 8 yards gain to the ASU38 (#19 D.Hill), out of bounds. 2-2 ASU38 No Huddle-Shotgun #1 J. Raynor pass complete short middle to #9 C.Jackson for 8 yards to the ASU46 (#9 L.Watson | n), 1ST P4 |
| DOWN. | |
| 1-10 ASU46 No Huddle-Shotgun #22 C.Hawkins rush middle for 1 yard loss to the ASU45 (#55 O.Porter; #24 E.Neal) PENALTY M Holding (#99 I.Gibson) 10 yards from ASU46 to MAR44, 1ST DOWN. NO PLAY. | IAR X5 |
| 1-10 MAR44 No Huddle-Shotgun #22 C.Hawkins rush middle for 4 yards loss to the MAR48 (#99 I.Gibson). | |
| (15:00) Timeout by MAR. | |
| | |





| | | Time | | 1st D | owns | | Conve | ersions | | | |
|--------------|-------|-------|---|-------|------|----|-------|---------|---------|-----------|-----------|
| Summary | Score | Poss | R | Р | Х | Т | 3rd | 4td | Rushing | Passing | Penalties |
| Arkansas St. | 0 | 04:46 | 1 | 2 | 1 | 4 | 0-2 | 0-0 | 7-28 | 2-5-0-38 | 3-39 |
| Marshall | 14 | 10:14 | 5 | 4 | 1 | 10 | 3-4 | 0-0 | 12-69 | 8-10-0-98 | 1-10 |



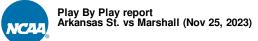


| FIRST QUARTER | | | | | | | | | ASU | | | | MAF | 3 | |
|------------------------|---------|-------|----------|----------|---------|------------|---------|------------------------|-------|-------------|-------|-------|-------|------|------|
| Score | | | | | | | | | 0 | | | | 14 | | |
| FIRST DOWNS | | | | | | | | | 4 | | | | 10 | | |
| RUSHES-YARDS (NE | T) | | | | | | | - | 7-28 | | | | 12-6 | 9 | |
| PASSING YDS (NET) |) | | | | | | | | 38 | | | | 98 | | |
| Passes Cmp-Att-Int | | | | | | | | 2 | 2-5-0 | | | | 8-10- | 0 | |
| TOTAL OFFENSE PL | AYS-YAF | RDS | | | | | | 1 | 2-66 | | | | 22-16 | 67 | |
| Fumble Returns-Yards | 6 | | | | | | | | 0-0 | | | | 0-0 | | |
| Punt Returns-Yards | | | | | | | | | 0-0 | | | | 0-0 | | |
| Kickoff Returns-Yards | | | | | | | | | 2-34 | | | | 1-19 |) | |
| Interception Returns-Y | 'ards | | | | | | | | 0-0 | | | | 0-0 | | |
| Punts (Number-Avg) | | | | | | | | 2 | -45.0 | | | | 1-40. | 0 | |
| Fumbles-Lost | | | | | | | | | 0-0 | | | | 0-0 | | |
| Penalties-Yards | | | | | | | | : | 3-39 | | | | 1-10 |) | |
| Possession Time | | | | | | | | 0 | 4:46 | | | | 10:1 | 4 | |
| Third-Down Conversio | ns | | | | | | | 0 | of 2 | | | | 3 of | 4 | |
| Fourth-Down Conversi | ions | | | | | | | 0 | of 0 | | | | 0 of | 0 | |
| Red-Zone Scores-Cha | inces | | | | | | | | 0-1 | | | | 2-2 | | |
| | AR | KANS | SAS ST. | | | | | | N | IARS | HALL | | | | |
| Rushing | No. | Gain | Loss | Net | TD L | g Avg | | Rushing | No. | Gain | Loss | Net | TD | Lg | Avg |
| Cedric Hawkins | 4 | 19 | 4 | 15 | 0 1 | 5 3.8 | - | Rasheen Ali | 7 | 41 | 4 | 37 | 0 | 27 | 5.3 |
| Jaylen Raynor | 1 | 8 | 0 | 8 | 0 | 8 8.0 | | Cam Fancher | 4 | 28 | 0 | 28 | 0 | 13 | 7.0 |
| Ja'Quez Cross | 2 | 5 | 0 | 5 | 0 | 3 2.5 | | Ethan Payne | 1 | 4 | 0 | 4 | 0 | 4 | 4.0 |
| Passing | C-A-I | ١ | ′ds T | D | Long | Sack | | Passing | C-A-I | | Yds | TD Lo | | g | Sack |
| Jaylen Raynor | 2-5-0 | | 38 (| C | 30 | 0 | | Cam Fancher | 8-10- | -0 | 98 | 2 | 25 | | 0 |
| Receiving | TAR | No. | Yards | YAC | с тр | Long | | Receiving | TAR | No. | Yards | S YA | C | TD | Long |
| Corey Rucker | 3 | 1 | 30 | 0 | 0 | 30 | | Charles Montgomery | 3 | 3 | 33 | 3 | 1 | 2 | 15 |
| Courtney Jackson | 1 | 1 | 8 | 0 | 0 | 8 | | Rasheen Ali | 2 | 2 | 8 | 5 | 5 | 0 | 8 |
| Jeff Foreman | 1 | 0 | 0 | 0 | 0 | 0 | | Sean Sallis | 1 | 1 | 25 | 3 | ; | 0 | 25 |
| | | | | | | | | Jayden Harrison | 2 | 1 | 23 | 4 | ļ | 0 | 23 |
| Punting | No. | Yds | Avg | Long | j In2 | 0 ТВ | | Punting | No. | Yds | Avg | Lor | g | In20 | тв |
| William Przystup | 2 | 90 | 45.0 | 60 | 2 | 0 | - | John McConnell | 1 | 40 | 40.0 | 40 |) | 0 | 1 |
| Punt Returns | No. | | Yards | T | D | Long | | Punt Returns | No. | | Yards | - | ГD | L | ong |
| Kick Returns | No. | | Yards | T | D | Long | | Kick Returns | No. | | Yards | - | ΓD | L | ong |
| Ja'Quez Cross | 2 | | 34 | C |) | 17 | - | Jayden Harrison | 1 | | 19 | | 0 | | 19 |
| Tackles | UA-A | 4 | Total | S | acks | TFL | | Tackles | UA- | Α | Total | (| Sacks | | TFL |
| James Reed III | 2-2 | | 4 | | 0.0 | 0.0 | | Eli Neal | 0-2 | 2 | 2 | | 0.0 | | 0.0 |
| Dontay Joyner | 2-1 | | 3 | | 0.0 | 0.0 | | Stephen Dix, Jr. | 0-2 | 2 | 2 | | 0.0 | | 0.0 |
| Melique Straker | 1-2 | | 3 | | 0.0 | 1.0 | | Ahmere Foster | 0-1 | | 1 | | 0.0 | | 0.0 |
| Micah Bland | 0-3 | | 3 | | 0.0 | 0.0 | | D'Yoni Hill | 1-0 |) | 1 | | 0.0 | | 0.0 |
| Qtr Time Scoring | Play | | | | | | | | | | | | | | V-H |
| 1st 08:05 MAR - #1 | - | omerv | 9 yd pas | s from # | 14 C.Fa | ncher (#90 | R.Verho | off kick), 4-70, 01:32 | | | | | | | 0-7 |
| 1st 01:28 MAR - #1 | | | • • | | | , | | , | | | | | | | 0-14 |



2nd Quarter

| 2-14 | MAR48 | (15:00) Timeout by MAR. No Huddle-Shotgun #1 J. Raynor pass complete deep left to #7 C.Rucker for 29 yards to the MAR19 (#18 A.McGhee), 1ST | P6 |
|-------------|----------------|---|------------|
| | MAR17 | DOWN. No Huddle-Shotgun #2 J.Cross rush middle for 2 yards gain to the MAR17 (#55 O.Porter; #14 S.Dix, Jr.). No Huddle-Shotgun #2 J.Cross rush middle for 5 yards gain to the MAR12 (#55 O.Porter; #19 D.Hill). No Huddle-Shotgun #1 J. Raynor pass intercepted by #41 A.Foster at MAR01 broken up by #6 M.Abraham QB hurried by #14 S.Dix, Jr. #41 A.Foster return 0 yards to the MAR01, End Of Play. <i>7 plays, 58 yards, 03:21</i> | |
| | | e starts at 13:02 | |
| 1-10 | ASU36 | No Huddle-Shotgun #14 C.Fancher rush middle for 63 yards gain to the ASU36 (#8 E.Smith; #1 S.Johnson), 1ST DOWN. No Huddle-Shotgun #22 R.Ali rush middle for 8 yards gain to the ASU28 (#19 J.Reed III; #32 E.Hassler). No Huddle-Shotgun #14 C.Fancher pass complete short left to #3 M.Pierce for 21 yards to the ASU07 (#23 D.Motley; #19 | R10 P11 |
| 1-G | ASU07 | J.Reed III), 1ST DOWN. No Huddle-Shotgun #14 C.Fancher rush left for 7 yards gain to the ASU00 TOUCHDOWN, clock 11:31. | |
| | ASU03 | #90 R.Verhoff kick attempt good (H: #45 J.McConnell, LS: #47 M.Bosset). | |
| | | Arkansas St. 0, Marshall 21. | |
| | | 4 plays, 99 yards, 01:31 | |
| | | (11:31) Timeout. | |
| ۸rko | noon St | #90 R.Verhoff kickoff 65 yards to the ASU00, Touchback. drive starts at 11:31 | |
| | | | |
| | | No Huddle-Shotgun #1 J. Raynor rush left for 2 yards loss to the ASU23 (#14 S.Dix, Jr.; #24 E.Neal). No Huddle-Shotgun #1 J. Raynor pass complete short right to #13 M.McCrumby for 10 yards to the ASU33 (#6 M.Abraham). | |
| 3-2 | ASU33 | No Huddle-Shotgun #2 J.Cross rush middle for 1 yard gain to the ASU34 (#0 S.Burton; #18 A.McGhee). The previous play is under review. The ruling on the field has been overturned. The ball was short of the line to gain (OVERTURNED PLAY: No Huddle-Shotgun #2 J.Cross rush middle for 2 yards gain to the ASU35 (#0 S.Burton; #18 A.McGhee), 1ST DOWN). (09:41) Timeout by MAR. (09:41) Timeout. | |
| 4-1 | ASU34 | No Huddle-Shotgun #2 J.Cross rush middle for 1 yard loss to the ASU33 (#15 M.Green). 4 plays, 8 yards, 01:53 | |
| Mars | hall driv | e starts at 09:38 | |
| | | No Huddle-Shotgun #22 R.Ali rush right for 4 yards gain to the ASU29 (#92 T.Geathers; #55 M.Bland). | |
| | | No Huddle-Shotgun #14 C.Fancher pass complete short left to #28 E.Payne for 4 yards to the ASU25 (#2 L.Jones). | |
| | ASU25 | No Huddle #22 R.Ali rush middle for 3 yards gain to the ASU22 (#36 C.Willekes; #19 J.Reed III), 1ST DOWN. | R12 |
| | ASU22 | No Huddle-Shotgun #22 R.Ali rush left for 1 yard loss to the ASU23 (#92 T.Geathers; #90 T.Hardiman). | |
| | ASU23 | No Huddle-Shotgun #22 R.Ali rush middle for 2 yards gain to the ASU21 (#21 M.Straker). | |
| 3-9 | ASU21 | No Huddle-Shotgun #14 C.Fancher pass complete deep right to #5 C.McMillan for 21 yards to the ASU00 TOUCHDOWN, clock 06:15, 1ST DOWN. | P13 |
| <u> </u> | ASU03 | #90 R.Verhoff kick attempt good (H: #45 J.McConnell, LS: #47 M.Bosset). Arkansas St. 0, Marshall 28. | |
| | | 6 plays, 33 yards, 03:23 | |
| | | #90 R.Verhoff kickoff 58 yards to the ASU07 fair catch by #28 R.Ealy at ASU07. | |
| Arka | nsas St. | drive starts at 06:15 | |
| | | No Huddle-Shotgun #22 C.Hawkins rush left for 6 yards gain to the ASU31 (#18 A.McGhee). | |
| 2-4 | ASU31 | No Huddle-Shotgun #1 J. Raynor pass complete short left to #7 C.Rucker for 9 yards to the ASU40 (#19 D.Hill; #18 A.McGhee), 1ST DOWN. | P7 |
| 1-10 | ASU40 | No Huddle-Shotgun #1 J. Raynor pass complete short right to #13 M.McCrumby for 12 yards to the MAR48 (#41 A.Foster; #24 E.Neal), 1ST DOWN. | P8 |
| | | No Huddle-Shotgun #1 J. Raynor pass incomplete deep right to #28 R.Ealy. | |
| 2-10 | | No Huddle-Shotgun #2 J.Cross rush middle for 2 yards gain to the MAR46 (#14 S.Dix, Jr.; #99 I.Gibson). | |
| 3-8 | | No Huddle-Shotgun #1 J. Raynor pass incomplete deep left to #7 C.Rucker QB hurried by #55 O.Porter and #99 I.Gibson. | |
| 4-8 | MAR46 | #92 W.Przystup punt 37 yards to the MAR09 fair catch by #1 T.Keaton at MAR09. | |
| | h a 11 - 2 - 2 | 6 plays, 29 yards, 01:57 | |
| Mars | nall driv | e starts at 04:18 | |
| 1-10 | MAR09 | (04:18) Timeout. No Huddle-Shotgun #14 C.Fancher rush middle for 3 yards gain to the MAR12 (#21 M.Straker) PENALTY ASU Targeting (#21 M.Straker) 15 yards from MAR12 to MAR27, 1ST DOWN. | X14 |
| 1-10 2-8 | MAR27 MAR29 | No Huddle-Shotgun #22 R.Ali rush middle for 2 yards gain to the MAR29 (#33 C.Jeffery; #45 N.Martey). No Huddle-Shotgun #22 R.Ali rush for 1 yard gain to the MAR30 (#92 T.Geathers). | |
| 3-7 | MAR30 | (02:54) Timeout by MAR. No Huddle-Shotgun #14 C.Fancher sacked for loss of 2 yards to the MAR28 (#45 N.Martey). | |
| 4-9 | MAR28 | (02:43) Timeout by ASU. #45 J.McConnell punt 34 yards to the ASU38. <i>4 plays, 19 yards, 01:47</i> | |
| Arka | nsas St | drive starts at 02:31 | |
| | | No Huddle-Shotgun #1 J. Raynor rush left for 7 yards gain to the ASU45 (#18 A.McGhee). | |
| 2-3 | ASU45 | No Huddle-Shotgun #1 J. Raynor sacked for loss of 6 yards to the ASU39 (#15 M.Green) PENALTY ASU Holding declined. | |
| 3-9 | ASU39 | No Huddle-Shotgun #1 J. Raynor pass complete short middle to #14 J.Foreman for 22 yards to the MAR39 (#41 A.Foster), | P9 |
| | | 1ST DOWN. | |
| 1-10 | MAR39 | No Huddle-Shotgun #1 J. Raynor pass incomplete short right to #13 M.McCrumby QB hurried by #98 J.Rivera-Harvey | X10 |
| | | PENALTY MAR Holding (#6 M.Abraham) 10 yards from MAR39 to MAR29, 1ST DOWN. NO PLAY. | |
| | | No Huddle-Shotgun #1 J. Raynor pass complete deep left to #9 C.Jackson for 26 yards to the MAR03 (#41 A.Foster), 1ST DOWN. | P11 |
| 1-G | MAR03 | No Huddle-Shotgun #2 J.Cross rush middle for 3 yards gain to the MAR00 TOUCHDOWN, clock 01:19. | |
| | | POWERED BY genius sports | |



MAR03 #33 D.Zvada kick attempt good (H: #92 W.Przystup, LS: #38 J.Bullard).

Arkansas St. 7, Marshall 28. 5 plays, 62 yards, 01:12

#33 D.Zvada kickoff 40 yards to the MAR25 #57 E.Meeks return 17 yards to the MAR42 (#17 B.Toll).

Marshall drive starts at 01:14

1-10 MAR42 No Huddle-Shotgun #14 C.Fancher pass complete short right to #5 C.McMillan for 18 yards to the ASU40 (#1 S.Johnson), P15 1ST DOWN.

- 1-10 ASU40 No Huddle-Shotgun #14 C.Fancher pass complete short left to #1 T.Keaton for 25 yards to the ASU15 (#19 J.Reed III), 1ST P16 DOWN.
- 1-10 ASU15 No Huddle-Shotgun #14 C.Fancher pass complete short left to #6 D.Simmons for 8 yards to the ASU07 (#2 L.Jones).
- 2-2 ASU07 No Huddle-Shotgun #14 C.Fancher pass incomplete short middle to #6 D.Simmons.
 3-2 ASU07 No Huddle-Shotgun #14 C.Fancher pass incomplete short right to #5 C.McMillan broken up by #1 S.Johnson PENALTY
 - MAR Personal Foul (#6 D.Simmons) 15 yards from ASU07 to ASU22.
- 4-17 ASU22 #90 R.Verhoff field goal attempt from 39 yards NO GOOD blocked by #25 K.Crawford (H: #45 J.McConnell, LS: #47 M.Bosset), clock 00:19, out of bounds at ASU00.

6 plays, 36 yards, 00:55

Arkansas St. drive starts at 00:19

1-10 ASU22 Kneel down by Arkansas St. at ASU20 for loss of 2 yards.

1 plays, -2 yards, 00:19

| | Time | | | | | | Conve | ersions | | | |
|--------------|-------|-------|---|---|---|---|-------|---------|---------|-----------|-----------|
| Summary | Score | Poss | R | Р | Х | Т | 3rd | 4td | Rushing | Passing | Penalties |
| Arkansas St. | 7 | 07:19 | 0 | 5 | 1 | 6 | 1-4 | 0-1 | 11-15 | 6-9-1-108 | 1-15 |
| Marshall | 14 | 07:41 | 2 | 4 | 1 | 7 | 2-4 | 0-0 | 11-90 | 6-8-0-97 | 2-25 |





| SECOND QUARTER | | | | | | | | | | ASU | | | | MAF | 2 | |
|-------------------------|---------|------|---------|-----|------|------|------|---|-----------------|--------|------|-------|-----|-------|------|------|
| Score | | | | | | | | | | 7 | | | | 14 | | |
| FIRST DOWNS | | | | | | | | | | 6 | | | | 7 | | |
| RUSHES-YARDS (NET | Г) | | | | | | | | | 11-15 | | | | 11-9 | 0 | |
| PASSING YDS (NET) | | | | | | | | | | 108 | | | | 97 | | |
| Passes Cmp-Att-Int | | | | | | | | | | 6-9-1 | | | | 6-8-0 |) | |
| TOTAL OFFENSE PLA | AYS-YAF | RDS | | | | | | | | 20-123 | | | | 19-18 | 37 | |
| Fumble Returns-Yards | | | | | | | | | | 0-0 | | | | 0-0 | | |
| Punt Returns-Yards | | | | | | | | | | 0-0 | | | | 0-0 | | |
| Kickoff Returns-Yards | | | | | | | | | | 0-0 | | | | 1-17 | 7 | |
| Interception Returns-Ya | ards | | | | | | | | | 0-0 | | | | 1-0 | | |
| Punts (Number-Avg) | | | | | | | | | | 1-37.0 | | | | 1-34. | 0 | |
| Fumbles-Lost | | | | | | | | | | 0-0 | | | | 0-0 | | |
| Penalties-Yards | | | | | | | | | | 1-15 | | | | 2-25 | 5 | |
| Possession Time | | | | | | | | | | 07:19 | | | | 07:4 | 1 | |
| Third-Down Conversion | S | | | | | | | | | 1 of 4 | | | | 2 of | 4 | |
| Fourth-Down Conversion | ons | | | | | | | | | 0 of 1 | | | | 0 of | 0 | |
| Red-Zone Scores-Char | ices | | | | | | | | | 1-1 | | | | 1-2 | | |
| | AR | KANS | SAS ST. | | | | | | | Ν | IARS | HALL | | | | |
| Rushing | No. | Gain | Loss | Net | TD | Lg | Avg | _ | Rushing | No. | Gain | Loss | Net | TD | Lg | Avg |
| Ja'Quez Cross | 6 | 13 | 1 | 12 | 1 | 5 | 2.0 | | Cam Fancher | 4 | 73 | 2 | 71 | 1 | 63 | 17.8 |
| Cedric Hawkins | 1 | 6 | 0 | 6 | 0 | 6 | 6.0 | | Rasheen Ali | 7 | 20 | 1 | 19 | 0 | 8 | 2.7 |
| Jaylen Raynor | 3 | 7 | 8 | -1 | 0 | 7 | -0.3 | | | | | | | | | |
| TEAM | 1 | 0 | 2 | -2 | 0 | 0 | -2.0 | | | | | | | | | |
| Passing | C-A-I | Y | ′ds 1 | ΓD | Long | | Sack | _ | Passing | C-A-I | Y | ′ds T | D | Lon | g | Sack |
| Jaylen Raynor | 6-9-1 | 1 | 08 | 0 | 29 | | 1 | | Cam Fancher | 6-8-0 | | 97 | 1 | 25 | | 1 |
| Receiving | TAR | No. | Yards | YA | | ΓD | Long | _ | Receiving | TAR | No. | Yards | Y/ | AC | TD | Long |
| Corey Rucker | 3 | 2 | 38 | 3 | } | 0 | 29 | | Caleb McMillan | 3 | 2 | 39 | (|) | 1 | 21 |
| Miller McCrumby | 2 | 2 | 22 | 2 | 0 | 0 | 12 | | Talik Keaton | 1 | 1 | 25 | 8 | 3 | 0 | 25 |
| Courtney Jackson | 1 | 1 | 26 | 2 | 2 | 0 | 26 | | Mason Pierce | 1 | 1 | 21 | 1 | 4 | 0 | 21 |
| Jeff Foreman | 2 | 1 | 22 | 5 | 5 | 0 | 22 | | Darryle Simmons | 2 | 1 | 8 | (|) | 0 | 8 |
| Punting | No. | Yds | Avg | Lor | ıg | In20 | ТВ | | Punting | No. | Yds | Avg | Loi | ng | In20 | ТВ |
| William Przystup | 1 | 37 | 37.0 | 37 | , | 1 | 0 | | John McConnell | 1 | 34 | 34.0 | 34 | 1 | 0 | 0 |
| Punt Returns | No. | | Yards | - | ΓD | L | .ong | | Punt Returns | No. | | Yards | | TD | L | ong |
| Kick Returns | No. | | Yards | - | ΓD | 1 | .ong | | Kick Returns | No. | | Yards | | TD | 1 | ong |

1

UA-A

3-2

2-1

0-3

0-2

17

Total

5

3

3

2

0

Sacks

0.0

0.0

0.0

0.0

17

TFL

0.0

0.0

0.5

0.0 **V-H** 0-7

0-14

7-14

| | | | | | Eric Meeks |
|---------------------|-------------|--------------|----------------|---------------|------------------|
| Tackles | UA-A | Total | Sacks | TFL | Tackles |
| James Reed III | 1-3 | 4 | 0.0 | 0.0 | AG McGhee |
| Thurman Geathers | 1-2 | 3 | 0.0 | 0.5 | Ahmere Foster |
| Leon Jones | 2-0 | 2 | 0.0 | 0.0 | Stephen Dix, Jr. |
| Melique Straker | 2-0 | 2 | 0.0 | 0.0 | D'Yoni Hill |
| Qtr Time Scoring Pl | ay | | | | |
| 2nd 11:31 MAR - #14 | C.Fancher 7 | yd rush (#90 | R.Verhoff kick |), 4-99, 01:3 | 31 |

2nd 06:15 MAR - #14 C.Fancher 7 yd rush (#90 R.Verhoff kick), 4-99, 01:31 2nd 06:15 MAR - #5 C.McMillan 21 yd pass from #14 C.Fancher (#90 R.Verhoff kick), 6-33, 03:23

2nd 01:19 ASU - #2 J.Cross 3 yd rush (#33 D.Zvada kick), 5-62, 01:12





R17

3rd Quarter

#90 R.Verhoff kickoff 65 yards to the ASU00, Touchback.

Arkansas St. drive starts at 15:00

- 1-10 ASU25 No Huddle-Shotgun #2 J.Cross rush left for 3 yards gain to the ASU28 (#19 D.Hill; #41 A.Foster).
- 2-7 ASU28 No Huddle-Shotgun #1 J. Raynor pass incomplete deep left to #14 J.Foreman broken up by #19 D.Hill.
- 3-7 ASU28 No Huddle-Shotgun #1 J. Raynor pass incomplete short right to #13 M.McCrumby QB hurried by #2 E.Alston PENALTY ASU Holding declined.

4-7 ASU28 #92 W.Przystup punt 43 yards to the MAR29 fair catch by #1 T.Keaton at MAR29.

3 plays, 3 yards, 00:50

Marshall drive starts at 14:10

1-10 MAR29 No Huddle-Shotgun #14 C.Fancher pass incomplete short left to #1 T.Keaton QB hurried by #23 D.Motley.

- 2-10 MAR29 No Huddle-Shotgun #28 E.Payne rush left for 3 yards gain to the MAR32 (#33 C.Jeffery; #92 T.Geathers).
- 3-7 MAR32 No Huddle-Shotgun #14 C.Fancher rush right for 10 yards gain to the MAR42 (#29 J.Parks), 1ST DOWN.
- 1-10 MAR42 No Huddle-Shotgun #28 E.Payne rush middle for 7 yards gain to the MAR49 (#24 J.Mackey; #9 T.Thomas) PENALTY ASU X18 Roughing The Passer (#92 T.Geathers) 15 yards from MAR49 to ASU36, 1ST DOWN.
- 1-10 ASU36 No Huddle-Shotgun #14 C.Fancher pass complete short left to #10 C.Montgomery for 18 yards to the ASU18 (#8 E.Smith), P19 1ST DOWN.
- 1-10 ASU18 No Huddle-Shotgun #28 E.Payne rush left for 3 yards gain to the ASU15 (#36 C.Willekes; #24 J.Mackey).
- 2-7 ASU15 No Huddle-Shotgun #14 C.Fancher rush right for 0 yards to the ASU15 (#36 C.Willekes; #25 K.Crawford).
- 3-7 ASU15 No Huddle-Shotgun #28 E.Payne rush middle for 3 yards loss to the ASU18 (#9 T.Thomas; #36 C.Willekes)
- 4-10 ASU18 #90 R.Verhoff field goal attempt from 36 yards NO GOOD (H: #45 J.McConnell, LS: #47 M.Bosset), clock 10:00.
 - 9 plays, 53 yards, 04:10

Arkansas St. drive starts at 10:00

(10:00) Timeout.
1-10 ASU20 No Huddle-Shotgun #1 J. Raynor sacked for loss of 7 yards to the ASU13 (#0 S.Burton).
2-17 ASU13 No Huddle-Shotgun #1 J. Raynor rush middle for 1 yard gain to the ASU14 (#55 O.Porter).
3-16 ASU14 No Huddle-Shotgun #1 J. Raynor pass complete short left to #9 C.Jackson for 12 yards to the ASU26 (#19 D.Hill).
4-4 ASU26 PENALTY ASU False Start (#20 M.Sharpe II) 5 yards from ASU26 to ASU21. NO PLAY.
4-9 ASU21 #92 W.Przystup punt 46 yards to the MAR33.

Marshall drive starts at 07:33

(07:33) Timeout.

- 1-10 MAR33 No Huddle-Shotgun #28 E.Payne rush middle for 64 yards gain to the ASU03 (#1 S.Johnson), 1ST DOWN. R20
- 1-G ASU03 No Huddle-Shotgun #14 C.Fancher rush left for 3 yards gain to the ASU00 TOUCHDOWN, clock 06:58. ASU03 #90 R.Verhoff kick attempt good (H: #45 J.McConnell, LS: #47 M.Bosset).

| I.McConnell, LS: #47 M.Bosset). |
|---------------------------------|
| Arkansas St. 7, Marshall 35. |
| 0 |

2 plays, 67 yards, 00:35

(06:58) Timeout.

#90 R.Verhoff kickoff 65 yards to the ASU00, Touchback.

Arkansas St. drive starts at 06:58

- 1-10 ASU25 No Huddle-Shotgun #22 C.Hawkins rush left for 3 yards gain to the ASU28 (#24 E.Neal).
- 2-7 ASU28 No Huddle-Shotgun #1 J. Raynor pass complete short left to #18 K.Diaz for 14 yards to the ASU42 (#19 D.Hill), 1ST DOWN. P12
- 1-10 ASU42 No Huddle-Shotgun #22 C.Hawkins rush middle for 2 yards gain to the ASU44 (#24 E.Neal).
- 2-8 ASU44 No Huddle-Shotgun #1 J. Raynor pass complete short left to #7 C.Rucker for 10 yards to the MAR46 (#19 D.Hill), 1ST P13 DOWN.
- 1-10 MAR46 No Huddle-Shotgun #1 J. Raynor pass incomplete short left to #18 K.Diaz broken up by #14 S.Dix, Jr. QB hurried by #54 K.McCracken.
- 2-10 MAR46 No Huddle-Shotgun #2 J.Cross rush middle for 1 yard gain to the MAR45 (#2 E.Alston).
- 3-9 MAR45 No Huddle-Shotgun #1 J. Raynor pass incomplete short middle to #14 J.Foreman QB hurried by #15 M.Green.
- 4-9 MAR45 #92 W.Przystup punt 29 yards to the MAR16, out of bounds at MAR16.
 - 7 plays, 30 yards, 02:50

Marshall drive starts at 04:08

- 1-10 MAR16 No Huddle-Shotgun #14 C.Fancher pass incomplete short right to #3 M.Pierce QB hurried by #33 C.Jeffery.
- 2-10 MAR16 No Huddle-Shotgun #14 C.Fancher pass complete short right to #28 E.Payne for 1 yard to the MAR17 (#8 E.Smith).
- 3-9 MAR17 No Huddle-Shotgun #14 C.Fancher sacked for loss of 3 yards to the MAR14 (#32 E.Hassler, #36 C.Willekes).
- 4-12 MAR14 #45 J.McConnell punt 46 yards to the ASU40 #9 C.Jackson return 60 yards to the MAR00 TOUCHDOWN, clock 02:50.
- MAR03 #33 D.Zvada kick attempt good (H: #92 W.Przystup, LS: #38 J.Bullard).

Arkansas St. 14, Marshall 35.

3 plays, -2 yards, 01:18 #33 D.Zvada kickoff 55 yards to the MAR10 fair catch by #28 E.Payne at MAR10.

Marshall drive starts at 02:50

- 1-10 MAR25 No Huddle-Shotgun #28 E.Payne rush middle for 6 yards gain to the MAR31 (#23 D.Motley; #33 C.Jeffery).
- 2-4 MAR31 No Huddle-Shotgun #14 C.Fancher sacked for loss of 8 yards to the MAR23 (#25 K.Crawford).
- 3-12 MAR23 No Huddle-Shotgun #14 C.Fancher rush left for 6 yards gain to the MAR29 (#6 D.Joyner).
- 4-6 MAR29 #45 J.McConnell punt 45 yards to the ASU26 #9 C.Jackson return 7 yards to the ASU33 (#10 C.Montgomery).
 - 3 plays, 4 yards, 02:11

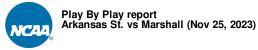
Arkansas St. drive starts at 00:39

- 1-10 ASU33 No Huddle-Shotgun #2 J.Cross rush middle for 6 yards gain to the ASU39 (#15 M.Green).
- 2-4 ASU39 No Huddle-Shotgun #1 J. Raynor pass incomplete short left to #7 C.Rucker PENALTY MAR Pass Interference (#3 I.Ibraheem) 15 yards from ASU39 to MAR46, 1ST DOWN. NO PLAY.
- 1-10 MAR46 No Huddle-Shotgun #1 J. Raynor pass incomplete short right to #2 J.Cross QB hurried by #14 S.Dix, Jr..
- 2-10 MAR46 No Huddle-Shotgun #1 J. Raynor pass complete short right to #2 J.Cross for 0 yards to the MAR46 (#10 J.Henderson).

1st Downs Conversions

X14

Time



| Summary | Score | Poss | R | Ρ | Х | т | 3rd | 4td | Rushing | Passing | Penalties |
|--------------|-------|-------|---|---|---|---|-----|-----|---------|----------|-----------|
| Arkansas St. | 7 | 06:46 | 0 | 2 | 1 | 3 | 0-3 | 0-0 | 7-9 | 4-9-0-36 | 2-20 |
| Marshall | 7 | 08:14 | 2 | 1 | 1 | 4 | 1-4 | 0-0 | 12-88 | 2-4-0-19 | 1-15 |





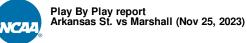
0-7 7-7

| THIRD QUARTER | | | | | | | | | ASU | | | | MAF | 7 | |
|-----------------------|----------|------|--------|------|-------|------|------|--------------------|-------|-------|-------|-----|-------|------|------|
| Score | | | | | | | | | 7 | | | | 7 | | |
| FIRST DOWNS | | | | | | | | | 3 | | | | 4 | | |
| RUSHES-YARDS (NE | ET) | | | | | | | | 7-9 | | | | 12-8 | 8 | |
| PASSING YDS (NET |) | | | | | | | | 36 | | | | 19 | | |
| Passes Cmp-Att-Int | | | | | | | | 4 | -9-0 | | | | 2-4-0 | 0 | |
| TOTAL OFFENSE PI | LAYS-YAF | RDS | | | | | | 1 | 6-45 | | | | 16-10 |)7 | |
| Fumble Returns-Yards | S | | | | | | | | 0-0 | | | | 0-0 | | |
| Punt Returns-Yards | | | | | | | | | 2-67 | | | | 0-0 | | |
| Kickoff Returns-Yards | 3 | | | | | | | | 0-0 | | | | 0-0 | | |
| Interception Returns- | rards | | | | | | | | 0-0 | | | | 0-0 | | |
| Punts (Number-Avg) | | | | | | | | 3 | -39.3 | | | | 2-45. | 5 | |
| Fumbles-Lost | | | | | | | | | 0-0 | | | | 0-0 | | |
| Penalties-Yards | | | | | | | | | 2-20 | | | | 1-15 | 5 | |
| Possession Time | | | | | | | | 0 | 6:46 | | | | 08:1 | 4 | |
| Third-Down Conversion | ons | | | | | | | 0 | of 3 | | | | 1 of | 4 | |
| Fourth-Down Convers | ions | | | | | | | 0 | of 0 | | | | 0 of | 0 | |
| Red-Zone Scores-Cha | ances | | | | | | | | 0-0 | | | | 1-2 | | |
| | AR | KANS | AS ST. | | | | | | Ν | IARSI | HALL | | | | |
| Rushing | No. | Gain | Loss | Net | TD | Lg | Avg | Rushing | No. | Gain | Loss | Net | TD | Lg | Avg |
| Ja'Quez Cross | 3 | 10 | 0 | 10 | 0 | 6 | 3.3 | Ethan Payne | 6 | 83 | 3 | 80 | 0 | 64 | 13.3 |
| Cedric Hawkins | 2 | 5 | 0 | 5 | 0 | 3 | 2.5 | Cam Fancher | 6 | 19 | 11 | 8 | 1 | 10 | 1.3 |
| Jaylen Raynor | 2 | 1 | 7 | -6 | 0 | 1 | -3.0 | | | | | | | | |
| Passing | C-A-I | Y | ds ' | TD | Long | 1 | Sack | Passing | C-A-I | Y | ′ds T | D | Lon | g | Sack |
| Jaylen Raynor | 4-9-0 | 3 | 36 | 0 | 14 | | 1 | Cam Fancher | 2-4-0 | | 19 | 0 | 18 | | 2 |
| Receiving | TAR | No. | Yards | s YA | AC | TD | Long | Receiving | TAR | No. | Yards | Y/ | AC | TD | Long |
| Kevin Diaz | 2 | 1 | 14 | 1 | 5 | 0 | 14 | Charles Montgomery | 1 | 1 | 18 | (| 0 | 0 | 18 |
| Courtney Jackson | 1 | 1 | 12 | 8 | 3 | 0 | 12 | Ethan Payne | 1 | 1 | 1 | 2 | 2 | 0 | 1 |
| Corey Rucker | 1 | 1 | 10 | (|) | 0 | 10 | Talik Keaton | 1 | 0 | 0 | (| 0 | 0 | 0 |
| Ja'Quez Cross | 2 | 1 | 0 | 7 | 7 | 0 | 0 | Mason Pierce | 1 | 0 | 0 | (| 0 | 0 | 0 |
| Punting | No. | Yds | Avg | Lor | ng | In20 | тв | Punting | No. | Yds | Avg | Loi | ng | In20 | тв |
| William Przystup | 3 | 118 | 39.3 | 46 | 6 | 1 | 0 | John McConnell | 2 | 91 | 45.5 | 46 | 6 | 0 | 0 |
| Punt Returns | No. | | Yards | | TD | L | .ong | Punt Returns | No. | | Yards | | TD | L | .ong |
| Courtney Jackson | 2 | | 67 | | 1 | | 60 | | | | | | | | |
| Kick Returns | No. | | Yards | | TD | L | .ong | Kick Returns | No. | | Yards | | TD | L | .ong |
| Tackles | UA-A | 4 | Total | : | Sacks | | TFL | Tackles | UA- | A | Total | | Sacks | ; | TFL |
| Charles Willekes | 0-4 | | 4 | | 0.5 | | 1.0 | D'Yoni Hill | 3-1 | | 4 | | 0.0 | | 0.0 |
| Cam Jeffery | 0-2 | | 2 | | 0.0 | | 0.0 | Eli Neal | 2-0 | | 2 | | 0.0 | | 0.0 |
| Eddie Smith | 2-0 | | 2 | | 0.0 | | 0.0 | Ahmere Foster | 0-1 | | 1 | | 0.0 | | 0.0 |
| Javante Mackey | 0-2 | | 2 | | 0.0 | | 0.0 | Charles Montgomery | 1-0 | | 1 | | 0.0 | | 0.0 |
| Qtr Time Scoring | Play | | | | | | | | | | | | | | V-H |

3rd 06:58 MAR - #14 C.Fancher 3 yd rush (#90 R.Verhoff kick), 2-67, 00:35

3rd 02:50 ASU - #9 C.Jackson 60 yd punt return (#33 D.Zvada kick), 01:18





4th Quarter

| | | | No Huddle-Shotgun #1 J. Raynor pass incomplete short left to #9 C.Jackson QB hurried by #55 O.Porter. #92 W.Przystup punt 45 yards to the MAR01. | |
|----------|---------------|--------------|--|-----|
| | | | 4 plays, 21 yards, 00:54 | |
| | | | e starts at 14:45 No Huddle-Shotgun #28 E.Payne rush middle for 7 yards gain to the MAR08 (#8 E.Smith; #33 C.Jeffery). | |
| 2-3 | 3 MA | AR08 | No Huddle-Shotgun #28 E.Payne rush middle for 0 yards to the MAR08 (#45 N.Martey; #55 M.Bland). | |
| 3- | 3 MA 10 MA | AR08 AR15 | No Huddle-Shotgun #28 E.Payne rush middle for 7 yards gain to the MAR15 (#0 J.Hodges), 1ST DOWN. No Huddle-Shotgun #25 A.Turner rush middle for 5 yards gain to the MAR20 (#8 E.Smith; #33 C.Jeffery). | R21 |
| 2- | 5 MA | AR20 | No Huddle-Shotgun #28 E.Payne rush middle for 4 yards gain to the MAR24 (#36 C.Willekes; #9 T.Thomas). | Doo |
| 3- 1- | 1 MA 10 MA | AR24 AR27 | No Huddle-Shotgun #14 C.Fancher rush middle for 3 yards gain to the MAR27 (#23 D.Motley), 1ST DOWN. No Huddle-Shotgun #28 E.Payne rush middle for 5 yards gain to the MAR32 (#90 T.Hardiman; #33 C.Jeffery). | R22 |
| | | | No Huddle-Shotgun #28 E.Payne rush middle for 2 yards gain to the MAR34 (#25 K.Crawford; #6 D.Joyner). | |
| | | | (09:14) Timeout by MAR. (09:14) Timeout. | |
| 3-: | 3 MA | AR34 | No Huddle-Shotgun #14 C.Fancher rush right for 9 yards loss to the MAR25 (#33 C.Jeffery) PENALTY ASU Personal Foul (#36 C.Willekes) 15 yards from MAR25 to MAR40, 1ST DOWN. | X23 |
| | | | (09:05) Timeout. | |
| 1- | 10 MA | AR40 | No Huddle-Shotgun #28 E.Payne rush middle for 5 yards loss to the MAR35 (#90 T.Hardiman). (07:46) Timeout by MAR. | |
| | | | (07:46) Timeout. | |
| | | | PENALTY MAR False Start (#9 B.Robinson) 5 yards from MAR35 to MAR30. NO PLAY. No Huddle-Shotgun #28 E.Payne rush middle for 4 yards gain to the MAR34 (#34 T.Gulley). | |
| 3- | 16 MA | \R34 | No Huddle-Shotgun #28 E.Payne rush middle for 1 yard loss to the MAR33 (#90 T.Hardiman; #55 M.Bland). | |
| 4- | 17 MA | AR33 | #45 J.McConnell punt 44 yards to the ASU23 #9 C.Jackson return 6 yards to the ASU29 (#47 M.Bosset; #22 K.Martin). 12 plays. 32 yards. 08:38 | |
| | | | drive starts at 06:07 | |
| | | | No Huddle-Shotgun #1 J. Raynor pass complete short middle to #13 M.McCrumby for 8 yards to the ASU37 (#41 A.Foster). No Huddle-Shotgun #1 J. Raynor pass incomplete deep left to #14 J.Foreman QB hurried by #98 J.Rivera-Harvey. | |
| | | | No Huddle-Shotgun #1 J. Raynor pass complete deep left to #14 J.Foreman for 40 yards to the MAR23 (#41 A.Foster), 1ST | P15 |
| 1- | 10 MA | AR23 | DOWN. No Huddle-Shotgun #1 J. Raynor pass incomplete deep left to #14 J.Foreman PENALTY MAR Pass Interference (#6 | X16 |
| | | | M.Abraham) 15 yards from MAR23 to MAR08, 1ST DOWN. NO PLAY. No Huddle-Shotgun #1 J. Raynor rush for 13 yards loss to the MAR21 fumbled by #1 J. Raynor at MAR09 recovered by | |
| 1-1 | GINA | 100 | MAR #14 S.Dix, Jr. at MAR21 #14 S.Dix, Jr. return 8 yards to the MAR21 fumbled by #14 S.Dix, Jr. at MAR21 forced by #13 | |
| | | | M.McCrumby recovered by ASU #1 J. Raynor at MAR29, End Of Play. 4 plays, 50 yards, 01:13 | |
| | | | drive starts at 04:54 | |
| | | | No Huddle-Shotgun #1 J. Raynor pass incomplete short right to #14 J.Foreman broken up by #98 J.Rivera-Harvey. No Huddle-Shotgun #1 J. Raynor pass incomplete deep left to #7 C.Rucker broken up by #6 M.Abraham. | |
| 3- | 10 MA | AR29 | No Huddle-Shotgun #1 J. Raynor rush middle for 10 yards gain to the MAR19 (#10 J.Henderson), 1ST DOWN. | R17 |
| | | | No Huddle-Shotgun #1 J. Raynor pass complete short right to #14 J.Foreman for 6 yards to the MAR13 (#19 D.Hill). No Huddle-Shotgun #1 J. Raynor pass incomplete short left to #7 C.Rucker broken up by #6 M.Abraham QB hurried by #30 | |
| | | | J.Yates. | |
| 3-4 | | | No Huddle-Shotgun #1 J. Raynor pass incomplete short left to #9 C.Jackson. No Huddle-Shotgun #1 J. Raynor rush right for 2 yards gain to the MAR11 (#30 J.Yates; #24 E.Neal). | |
| М | | | 7 plays, 18 yards, 01:34 | |
| | | | (03:20) Timeout. | |
| 1- | 10 MA | AR11 | No Huddle-Shotgun #25 A.Turner rush middle for 5 yards gain to the MAR16 (#90 T.Hardiman; #22 S.Graham). (03:10) Timeout by ASU. | |
| 2- | 5 MA | AR16 | No Huddle-Shotgun #14 C.Fancher rush middle for 1 yard gain to the MAR17 (#23 D.Motley; #17 B.Toll). | |
| 3-4 | 4 MA | AR17 | (03:06) Timeout by ASU. No Huddle-Shotgun #14 C.Fancher rush middle for 2 yards loss to the MAR15 fumbled by #14 C.Fancher at MAR15 | |
| Ŭ | | | recovered by ASU #25 K.Crawford at MAR15, End Of Play. | |
| Ar | kansa | s St. (| <i>3 plays, 4 yards, 00:19</i> drive starts at 03:01 | |
| | | | No Huddle-Shotgun #1 J. Raynor pass incomplete short left to #14 J.Foreman PENALTY MAR Pass Interference (#18 | X18 |
| 1-0 | G MA | AR02 | A.McGhee) 13 yards from MAR15 to MAR02, 1ST DOWN. NO PLAY. No Huddle-Shotgun #1 J. Raynor pass complete short left to #9 C.Jackson for 2 yards to the MAR00 TOUCHDOWN, clock | |
| | N4 A | | 02:54. #33 D.Zvada kick attempt good (H: #92 W.Przystup, LS: #38 J.Bullard). | |
| | 1917 | 1103 | Arkansas St. 21, Marshall 35. | |
| | | | <i>1 plays, 15 yards, 00:07</i> #33 D.Zvada onside kickoff 14 yards to the ASU49, End Of Play. | |
| | | | e starts at 02:53 | |
| 1- | 10 AS | U49 | No Huddle-Shotgun #28 E.Payne rush middle for 3 yards gain to the ASU46 (#9 T.Thomas). (02:44) Timeout by ASU. | |
| 2- | 7 AS | U46 | No Huddle-Shotgun #28 E.Payne rush left for 1 yard gain to the ASU45 (#17 B.Toll; #9 T.Thomas). | |
| 3- | | | No Huddle-Shotgun #28 E.Payne rush middle for 2 yards gain to the ASU43 (#23 D.Motley; #9 T.Thomas). (01:10) Timeout by MAR. | |
| 4- | 4 AS | U43 | #45 J.McConnell punt 43 yards to the ASU00, Touchback. | |
| | | | drive starts at 01:04 3 plays, 6 yards, 01:49 | |
| 1- | 10 AS | U20 | No Huddle-Shotgun #1 J. Raynor pass complete short left to #7 C.Rucker for 9 yards to the ASU29 (#6 M.Abraham). | |
| | | | powerer av Capabille charte | |
| | | | POWERED BY genius sports | |
| | | | | |



2-1 ASU29 No Huddle-Shotgun #1 J. Raynor pass complete short left to #2 J.Cross for 3 yards to the ASU32 (#18 A.McGhee), 1ST P19 DOWN.

1-10 ASU32 No Huddle-Shotgun #1 J. Raynor pass complete short right to #14 J.Foreman for 13 yards to the ASU45, End Of Play, 1ST P20 DOWN.

1-10 ASU45 No Huddle-Shotgun #1 J. Raynor pass intercepted by #41 A.Foster at MAR05, End Of Play PENALTY MAR Roughing The X21 Passer (#16 E.Russell) 15 yards from ASU45 to MAR40, 1ST DOWN. NO PLAY.

1-10 MAR40 No Huddle-Shotgun #1 J. Raynor pass incomplete deep to #7 C.Rucker QB hurried by #43 H.Sachdeva.

2-10 MAR40 No Huddle-Shotgun #1 J. Raynor pass incomplete short right to #14 J.Foreman.

3-10 MAR40 No Huddle-Shotgun #1 J. Raynor sacked for loss of 9 yards to the MAR49 (#43 H.Sachdeva).

6 plays, 31 yards, 01:04

| | | Time | | 1st Downs | | | Conve | ersions | | | |
|--------------|-------|-------|---|-----------|---|---|-------|---------|---------|-----------|-----------|
| Summary | Score | Poss | R | Р | Х | Т | 3rd | 4td | Rushing | Passing | Penalties |
| Arkansas St. | 7 | 04:13 | 1 | 3 | 3 | 7 | 2-5 | 0-1 | 410 | 7-15-0-81 | 1-15 |
| Marshall | 0 | 10:47 | 2 | 0 | 1 | 3 | 2-6 | 0-0 | 18-32 | 0-0-0-0 | 4-48 |





7-0

| | | | | | | | | | | | | Aller | loance | 100/ |
|-----------------------------|-------------------|------------|------------|------------------|-------------|--------------|----------------------------|------------|------|--------|--------|------------|--------|------------|
| FOURTH QUARTER | | | | | | | | ASU | | | | MAR | 1 | |
| Score | | | | | | | | 7 | | | | 0 | | |
| FIRST DOWNS | | | | | | | | 7 | | | | 3 | | |
| RUSHES-YARDS (NET | Г) | | | | | | | 410 | | | | 18-32 | 2 | |
| PASSING YDS (NET) | | | | | | | | 81 | | | | 0 | | |
| Passes Cmp-Att-Int | | | | | | | | 7-15-0 | | | | 0-0-0 |) | |
| TOTAL OFFENSE PLA | AYS-YAF | IDS | | | | | | 19-71 | | | | 18-32 | 2 | |
| Fumble Returns-Yards | | | | | | | | 0-0 | | | | 1-8 | | |
| Punt Returns-Yards | | | | | | | | 1-6 | | | | 0-0 | | |
| Kickoff Returns-Yards | | | | | | | | 0-0 | | | | 0-0 | | |
| Interception Returns-Ya | ards | | | | | | | 0-0 | | | | 0-0 | | |
| Punts (Number-Avg) | | | | | | | | 1-45.0 | | | | 2-43. | 5 | |
| Fumbles-Lost | | | | | | | | 1-1 | | | | 2-2 | | |
| Penalties-Yards | | | | | | | | 1-15 | | | | 4-48 | | |
| Possession Time | | | | | | | | 04:13 | | | | 10:47 | 7 | |
| Third-Down Conversion | IS | | | | | | | 2 of 5 | | | | 2 of 6 | 6 | |
| Fourth-Down Conversion | ons | | | | | | | 0 of 1 | | | 0 of 0 | | | |
| Red-Zone Scores-Char | ices | | | | | | | 1-3 | | | | 0-0 | | |
| | AR | KANS | SAS ST. | | | | | Ν | IARS | HALL | | | | |
| Rushing | No. | Gain | Loss | Net T | D Lg | Avg | Rushing | No. | Gain | Loss | Net | TD | Lg | Avg |
| Jaylen Raynor | 4 | 12 | 22 | -10 | 0 10 | -2.5 | Ethan Payne | 12 | 35 | 6 | 29 | 0 | 7 | 2.4 |
| | | | | | | | A.J. Turner | 2 | 10 | 0 | 10 | 0 | 5 | 5.0 |
| | | | | | | | Cam Fancher | 4 | 4 | 11 | -7 | 0 | 3 | -1.8 |
| Passing | C-A-I | I | Yds | TD L | ong | Sack | Passing | C-A-I | ١ | Yds 1 | D | Long | 3 | Sack |
| Jaylen Raynor | 7-15-0 |) | 81 | 1 | 40 | 1 | | | | | | | | |
| Receiving | TAR | No. | Yards | YAC | TD | Long | Receiving | TAR | No. | Yards | YA | C | TD | Long |
| Jeff Foreman | 6 | 3 | 59 | 14 | 0 | 40 | | | | | | | | |
| Corey Rucker | 4 | 1 | 9 | 1 | 0 | 9 | | | | | | | | |
| Miller McCrumby | 1 | 1 | 8 | 5 | 0 | 8 | | | | | | | | |
| Ja'Quez Cross | 1 | 1 | 3 | 0 | 0 | 3 | | | | | | | | |
| Punting | No. | Yds | Avg | Long | In20 | ТВ | Punting | No. | Yds | Avg | Lon | ng | In20 | тв |
| William Przystup | 1 | 45 | 45.0 | 45 | 1 | 0 | John McConnell | 2 | 87 | 43.5 | 44 | ŀ | 0 | 1 |
| Punt Returns | No. | | Yards | TD | L | ong | Punt Returns | No. | | Yards | ٦ | TD | L | .ong |
| Courtney Jackson | 1 | | 6 | 0 | | 6 | | | | | | | | |
| Kick Returns | No. Yards | | TD | L | ong | Kick Returns | No. | No. | | ٦ | TD L | | .ong | |
| Tackles | UA-A | | | | | TFL | Tackles | UA-A | | Total | Sacks | | 5 TFL | |
| Idenies | UA-A | ۱. | Total | Sac | CKS | | | | | | | | | |
| Cam Jeffery | UA- 1-3 | ۱ ۱ | Total 4 | Sac 0. | | 1.0 | Ahmere Foster | 2-0 | | 2 | | 0.0 | | 0.0 |
| | | 1 | | | 0 | | | 2-0 1-0 | | | | | | 0.0 0.0 |
| Cam Jeffery | 1-3 | 4 | 4 | 0. | 0 | 1.0 | Ahmere Foster | - | | 2 | | 0.0 | | |
| Cam Jeffery Tim Hardiman | 1-3 1-3 | <u> </u> | 4 4 | 0. 0. | 0 0 0 | 1.0 1.5 | Ahmere Foster AG McGhee | 1-0 | | 2 1 | | 0.0 0.0 | | 0.0 |

4th 02:54 ASU - #9 C.Jackson 2 yd pass from #1 J. Raynor (#33 D.Zvada kick), 1-15, 00:07

